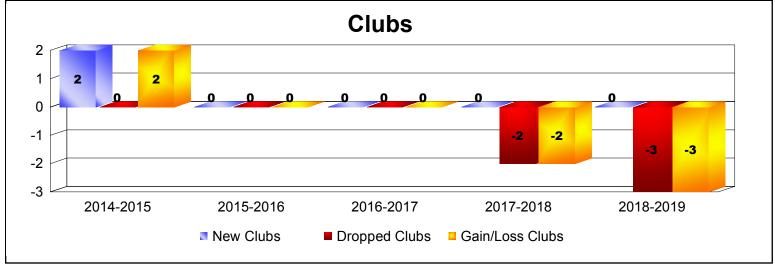
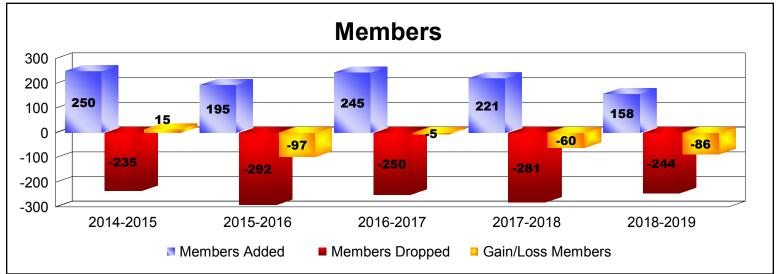
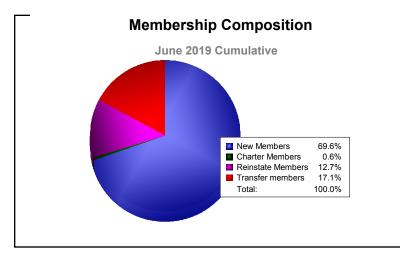
District 21 B

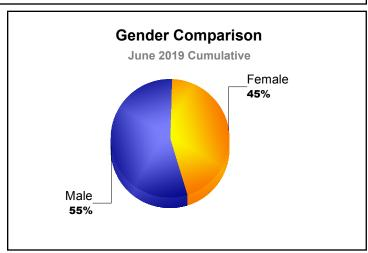
As of June 2019 Cumulative

Year	New Clubs	Dropped Clubs	Gain/ Loss Clubs	New Members	Charter Members	Reinstate Members	Transfer Members	Total Member Added	Total Members Dropped	Gain/ Loss Members
2014-2015	2	0	2	165	65	11	9	250	-235	15
2015-2016	0	0	0	158	5	14	18	195	-292	-97
2016-2017	0	0	0	178	2	34	31	245	-250	-5
2017-2018	0	-2	-2	164	2	17	38	221	-281	-60
2018-2019	0	-3	-3	110	1	20	27	158	-244	-86
Average	0	-1	-1	155	15	19	25	214	-260	-47









MBR0065 Page 1 of 1 10/3/2019 3:07:03PM